

Bauci

BEDS

2000

Antonio Citterio



Description

The Bauci bed is provided with a slatted base that can be lifted and has a practical compartment below. The lower edge is in painted steel. A precious detail is given by the peripheral base of solid wood which can be chosen between different colours. The bed can be combined with all the headboard included in the collection.

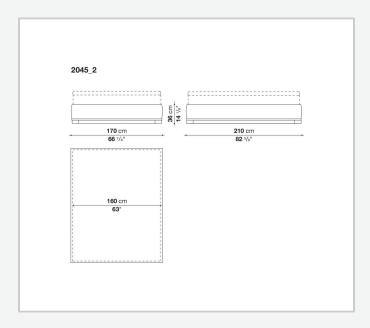
Technical information

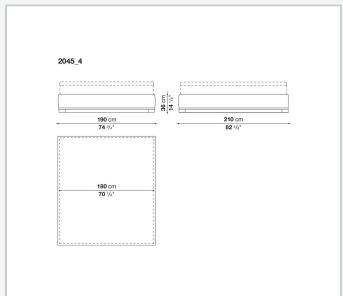
1

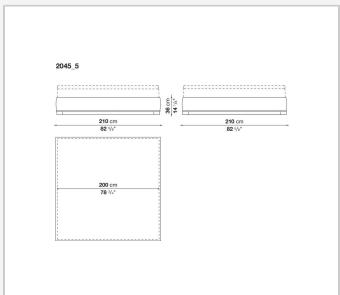
Internal frame tubular steel and steel profiles Internal frame upholstery Bayfit® flexible cold shaped polyurethane foam, polyester fibre cover Feet and peripheral base solid wood Lower edge steel profiles Internal top (2046) MDF wood fibre panel Slatted base (2046) tubular steel and wood multi-layered slats Slatted base raising mechanism (2046) operated by a manually controlled gas-lift Cover fabric or leather

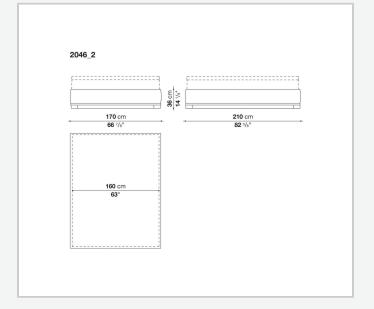
2 5/8/25

Technical drawings









3 5/8/25